

RoHS

Specification

Acrich2 - Bulb

100V 8.7W

SMJE-1V08W1P2

SS	SC	Customer
Drawn	Approval	Approval





Acrich2 - 100V 8.7W Bulb



Description

The Acrich 2 series, which are designed for AC drive(or operation), do not need the standard converter essential for a conventional general lighting product.

The modules also have a high power factor which can contribute to high energy savings in many lighting applications.

Since there is no need for a converter, the Acrich 2 series lifetime can be estimated

closer to the LED because it is not as dependent on the other electronics in the system.

It also allows for better utilization of space without the converter.

Acrich2

Features

- Connect using a AIC directly to AC power
- High Power Efficiency
- High Power Factor
- Low THD
- Long Life Time
- Simplest BOM
- Miniaturization
- Lead Free product
- RoHS compliant

Applications

- Bulb light
- Down light
- Factory Ceiling light
- Industrial Light





[Contents]

1.	Characteristics4
2.	Thermal Resistance6
3.	Color spectrum7
4.	Power characteristics8
5.	Radiation pattern9
6.	Color & Binning10
7.	Marking11
8.	Outline dimensions11
9.	Circuit Drawing12
10.	Packing13
11.	Usage precautions14
12.	Handling of silicone resin for LEDs14
13.	Handling with regards to static electricity15
14.	Storage before use15





1. Characteristics


1-1-1. Electro-Optical characteristics of SMJE-1V08W1P2-G rank

Parameter	Symbol	Value			l l mid
Parameter		Min	Тур	Max	Unit
Luminous Flux ^[2]	Φ _V [3]	520	570		lm
Correlated Color Temperature ^[4]	ССТ	2900	3000	3200	К
CRI	R _a	80	-	-	-
Operating Voltage [5]	V opt	100			V[RMS]
Power Dissipation	P_{D}	8.2	8.5	8.8	W
Operating Frequency	Freq	50 / 60		Hz	
Power Factor	PF	Over 0.95		-	
View Angle	2Θ 1/2	120		deg.	

1-1-2. Electro-Optical characteristics of SMJE-1V08W1P2-H rank

Parameter	Symbol	Value			l lmit
Parameter		Min	Тур	Max	Unit
Luminous Flux ^[2]	Φ _V [3]	510	550		lm
Correlated Color Temperature ^[4]	ССТ	2600	2700	2900	К
CRI	R _a	80	-	-	-
Operating Voltage [5]	V _{opt}	100		V[RMS]	
Power Dissipation	P _D	8.2	8.5	8.8	W
Operating Frequency	Freq	50 / 60		Hz	
Power Factor	PF	Over 0.95			-
View Angle	2Θ 1/2	120		deg.	






1-2 Absolute Maximum Ratings

Parameter	Symbol	Value	Unit
Max. Voltage	V _{opt}	120	V[RMS]
Power Dissipation	P_d	11.5	W
Operating Temperature	T_{opr}	-30 ~ 85	°C
Storage Temperature	T _{stg}	-40 ~ 100	°C
ESD Sensitivity	-	±4,000V HBM	-

* Notes:

- [1] At 100V RMS, Ta=25°C
- [2] Acrich 2 series maintain the tolerance of $\pm 10\%$ on flux and power measurements.
- [3] Φ_V is the total luminous flux output measured with an integrated sphere.
- [4] Correlated Color Temperature is derived from the CIE 1931 Chromaticity diagram.
- [5] Operating Voltage doesn't indicate the maximum voltage which customers use but means tolerable voltage according to each country's voltage variation rate. It is recommended that the solder pad temperature should be below 70°C.





2. Thermal Resistance

Part	Package Power Dissipation [W]	Maximum Junction Temp[℃]	Rθ _{j-s} [℃/W]
Acrich2 LED	SAW8KG0A Max 0.5	125	27
Acrich2 IC	Max 1.5	125	5.5

The Acrich2 LED has a thermal resistance of 27degC/W from junction to the LED lead.

The maximum junction temperature of Acrich2 LED package is 125degC, therefore the maximum lead temperature T_{s_max} is

$$T_{s_{max}} = T_{j_{max}} - (R\theta_{j-s} * P_D)$$

= 125°C - (27°C/W * 0.5W) = 111.5°C

Although this is the maximum lead temperature, it is recommended to keep the lead temperature under 70degC

The Acrich2 IC has a 5.5degC/W thermal resistance from junction to the top surface.

The maximum junction temperature ($T_{t_{_max}}$) of the IC is 125degC, therefore the maximum temperature of the top of the IC is

$$T_{t_{max}} = T_{j_{max}} - (\psi_{j-t} * P_{D})$$

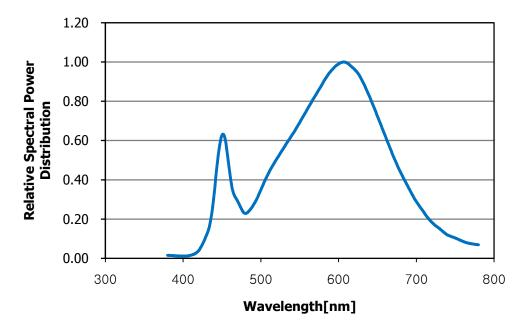
= 125°C - (5.5°C/W * 1.5W) = 116.8°C





3. Color spectrum

Relative Spectral Power Distribution at Ta=25°C

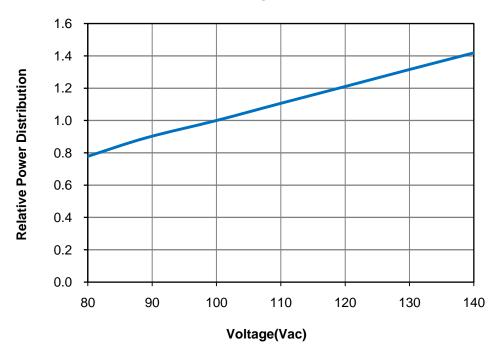




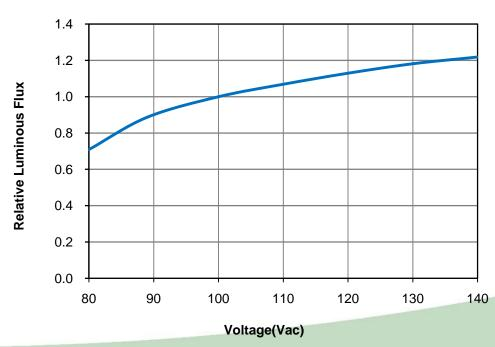


4. Power characteristic

Relative Power Distribution vs. Voltage at Ta=25 ℃



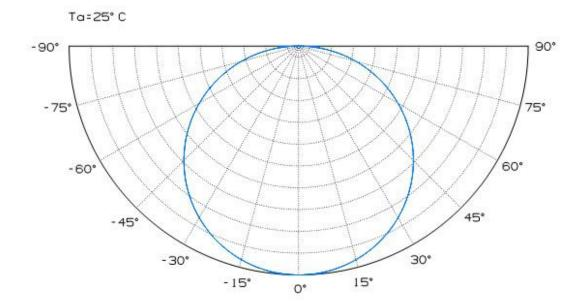
Relative Luminous Flux vs. Voltage at Ta=25 ℃







5. Radiation Pattern

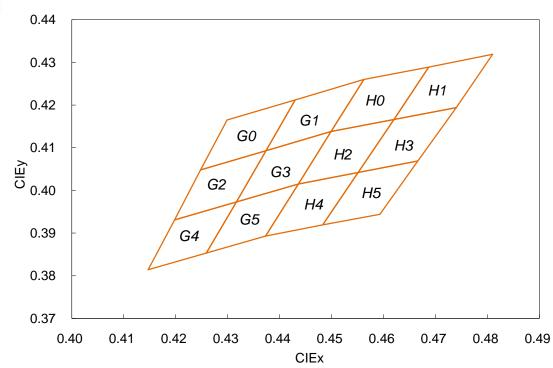






6. Color & Binning

6-1. Warm White Ansi binning structure range 2,600K(H) to 3,200K(G)



Bin code	Х	Υ	Bin code	Х	Υ	Bin code	Х	Υ
G0	0.4299	0.4165		0.4430	0.4212	G2	0.4248	0.4048
	0.4248	0.4048] _,	0.4374	0.4093		0.4198	0.3931
	0.4374	0.4093	G1	0.4499	0.4138		0.4317	0.3973
	0.4430	0.4212		0.4562	0.4260		0.4374	0.4093
	0.4374	0.4093	G4	0.4198	0.3931	G5	0.4317	0.3973
00	0.4317	0.3973		0.4147	0.3814		0.4259	0.3853
G3	0.4436	0.4015		0.4259	0.3853		0.4373	0.3893
	0.4499	0.4138		0.4317	0.3973		0.4436	0.4015
НО	0.4562	0.4260	H1	0.4687	0.4289	H2	0.4499	0.4138
	0.4499	0.4138		0.4620	0.4166		0.4436	0.4015
	0.4620	0.4166		0.4740	0.4194		0.4551	0.4042
	0.4687	0.4289		0.4810	0.4319		0.4620	0.4166
	0.4620	0.4166	H4	0.4436	0.4015	H5	0.4551	0.4042
НЗ	0.4551	0.4042		0.4373	0.3893		0.4483	0.3919
	0.4666	0.4069		0.4483	0.3919		0.4593	0.3944
	0.4740	0.4194		0.4551	0.4042		0.4666	0.4069



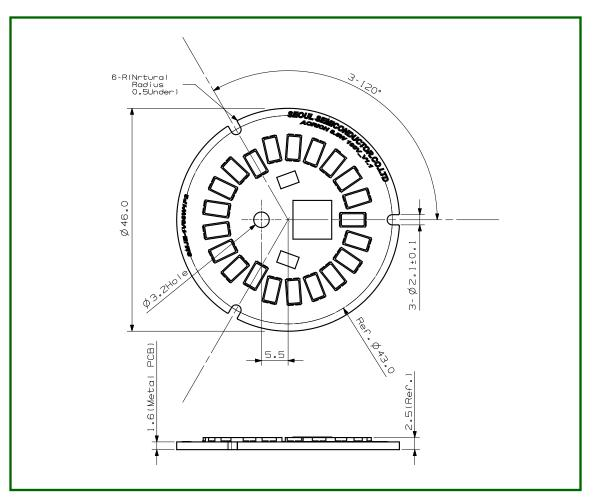


7. Marking



XXXXXX – 제조 년 월 일 XX년XX월XX일

8. Outline dimensions



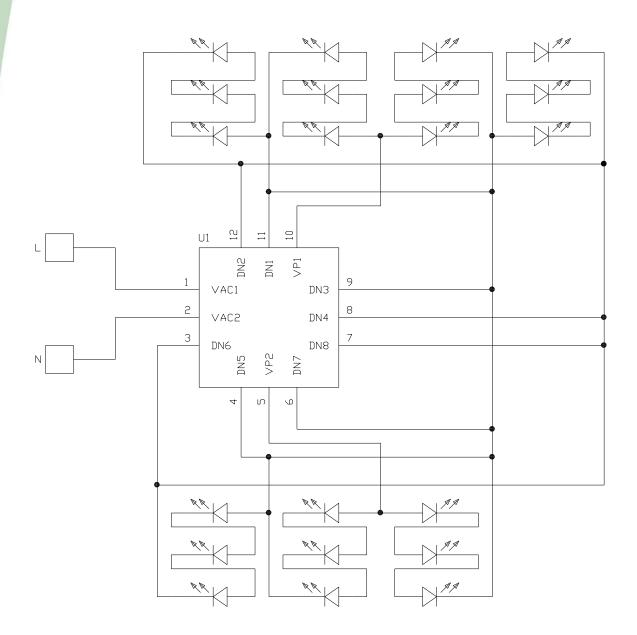
* Notes :

[1] All dimensions are in millimeters. (Tolerance : ± 0.2)

[2] Scale: none

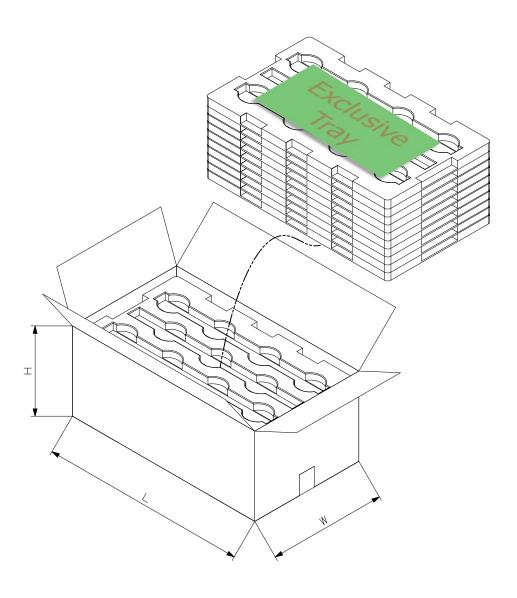


9. Circuit Drawing





10. Packing



o 1Box : 50 PCS per tray x 10 layer = 500 PCS

∴ about 5.85kg

 \circ Box size(L x W x H) = 590 x 330 x 260





11. Usage precautions

- Please review the Acrich2 Module Application Note for protective circuitry component usage.
- Please note, the Acrich products run on high voltage so use caution when near the the device which the circuit is active.
- DO NOT touch any of the circuit board, components or terminals with body or metal while circuit is active.
- Please do not add or change wires while Acrich circuit is active
- Long time exposure of sunlight or occasional UV exposure will cause lens discoloration.
- Please do not use adhesives to attach the LED that outgas organic vapor.
- Please do not use together with the materials containing Sulfur
- Please do not assemble under the condition of moisture and oxidizing gas in the air(Cl, H2S,NH3,SO2,NOX,etc)

12. Handling of silicone resin for LEDs

- Acrich series is encapsulated with silicone resin for high optical efficiency.
- Please do not touch the silicone resin area with sharp objects such as pincette(tweezers).
- Finger prints on silicone resin area may affect the performance.
- Please store LEDs in covered containers as it is dust sensitive.
- Excessive force more than 3000gf to the silicone lens can result in fatal or permanent damage with LEDs.
- Please do not cover the silicone resin area with any other resins such as epoxy, urethane, etc.





13. Handling with regards to static electricity

- The Acrich2 modules use an integrated circuit (IC) which can be damaged when exposed to static electricity. Please handle using equipment that prevents static electricity. Do not touch unless ESD protection is used.
- The Acrich2 modules should also not be installed in end equipment with out ESD protection.

14. Storage before use

- Do not impact or place pressure on this product because even a small amount of pressure can damage the product. The product should also not be placed in high temperatures, high humidity or direct sunlight since the device is sensitive to these conditions.
- (1) Please, confirm the lists below, when storing it in a long term.
 - * It should be stored in the anti-static bag that Seoul-Semiconductor packed without opening it.
 - * If you opened it in order to prevent humidity, you should seal it and not let the air and humidity into the bag.